# **DA-RM2000 INSTALLATION MANUAL**



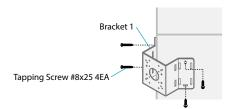
This manual is intended for users of the DA-RM2000 corner mounting bracket. It includes instructions for mounting the DA-RM2000 corner mounting bracket to a corner.

- This bracket is intended to be used with DC-D1xxx, DC-D2233 or DC-T series model of cameras. Do not use it with other models of cameras.
- This installation should be performed by a qualified service personnel in conformance to all local codes.
- You may need to reinforce the corner. If the corner is not strong enough to support the camera, the camera may fall.
- Do not use this product for other purposes.

### Mounting

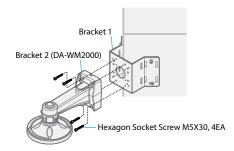
#### Mount the bracket to the corner as follows:

Mount bracket 1 to the corner by using the anchors and screws.



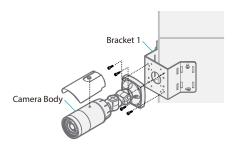
#### Connect your camera (DC-D1xxx or DC-D2233 series) to the bracket as follows:

2 Mount bracket 2 (DA-WM2000 model) to bracket 1 by using the screws. The bracket 2 is sold separately.



#### Connect your camera (DC-T series) to the bracket as follows:

- 3 Mount the camera body onto bracket 1 by using the screws.
- 4 Turn on power.



## Dimensions



